
Design & Function

A perfect glass assortment



$smart\cdot innovative\cdot intelligent$







Glass Push Button II Smart







Glass Push Button II Smart

The Glass Push Button II Smart combines functionality & design. It enables quick and easy operation of various functions such as lighting, scene, blinds and colour control. Additionally equipped with a temperature sensor, comfortable temperature adjustment is possible. The large active colour display is used for function and status indication and is freely configurable. A variety of symbols and colour variants are available to the user. There are almost no limits to the individual design of the glass push button.



FUNCTIONS

Large, active colour display for function and status indication

Background colour of the display adjustable (white or black)

Up to 12 functions distributed over 2 or 3 levels (2x6 or 3x4 functions)

Symbols and free texts adjustable for each key/function

The keys are freely adjustable as a pair of keys or as individual keys

Single and two-button operation for switching, dimming, blinds, values

RGB status of each sensor surface individually controllable per level

Slap function with additional switching channel

Display of indoor/outdoor temperature, time and user-defined messages

TECHNICAL DATA

BE-GT2OW.01 White BE-GT2OS.01 Black
Six sensor areas
4/6/8/12-fold push button
Recommended mounting height 1.10 – 1.25 m (as push button)
Dimensions (W x H) 92 mm x 92 mm
Three years product warranty
BE-GT2TW.01 White
BE-GT2TS.01 Black
with temperature sensor
with temperature sensor
with temperature sensor Six sensor areas
with temperature sensor Six sensor areas 4/6/8/12-fold push button Recommended mounting height 1.50 – 1.60 m

2 | 3



Glass Push Button II Lite



Glass Push Button II Lite

The Glass Push Button II Lite takes over the important operating functions in the room. The extensive application enables functions such as switch/dim lighting, blinds, value and scene control and the slap function. The new Multi-tip function and the innovative group control extend the convenient range of functions. The keys are freely adjustable as a key pair or individual keys. The Glass Push Button II Lite is available as single and double push button in the colours white and black. Different variants are available, neutral without labeling, labelled versions with I/O symbol or up/down symbol, as well as variants with integrated temperature sensor. RGBW LEDs are available as status indicators. The separate white LED ensures a clear white in the status display.

The Glass Push Button II Lite (mounting height 1.1m) can be excellently combined with the Glass Push Button II Smart as control unit or the Glass Central Operation Unit Smart, each with a mounting height of 1.6 m.

TECHNICAL DATA

Glass Push Button II Lite 1-fold, RGBW	White	Black	Glass Push Button II Lite 2-fold, RGBW	White	Black
NEUTRAL	BE-GTL10W.01	BE-GTL10S.01	NEUTRAL	BE-GTL2OW.01	BE-GTL20S.01
NEUTRAL with temperature sensor	BE-GTL1TW.01	BE-GTL1TS.01	NEUTRAL with temperature sensor	BE-GTL2TW.01	BE-GTL2TS.01
UP/DOWN Symbol	BE-GTL10W.A1	BE-GTL10S.A1	UP/DOWN Symbol	BE-GTL20W.A1	BE-GTL20S.A1
	BE-GTL1TW.B1	BE-GTL1TS.B1		BE-GTL2TW.B1	
			UP/DOWN and I/O symbol with temperature sensor	BE-GTL2TW.C1	BE-GTL2TS.C1
Recommended mounting height 1.10 m			Recommended mounting height 1.10 m		
Dimensions (W x H) 92 mm x 92 mm			Dimensions (W x H) 92 mm x 92 mm		
Three years product warranty			Three years product warranty		



FUNCTIONS

Extensive application

Innovative group control, with long/extra long keystroke

Multi-tip function, transmits up to 4 values/DPTs

The keys are freely adjustable as a pair of keys or as individual keys

Single and two-button operation for switching, dimming, blinds, values

Short/long keystroke and 2 objects


Slap function with additional switching channel

Status LEDs in RGBW version (separate white LED)

LED brightness over day/night or brightness object controllable

Integrated bus coupling unit











Glass Central Operation Unit Smart

The Glass Central Operation Unit Smart combines a multitude of functions in one device and serves as a central control unit for your Smart Home. The integrated astronomical time switch automatically raises and lowers the blinds in the morning and after sunset. In addition, at sunset the basic lighting in the house is switched on until midnight and the outdoor lighting is activated. All timer functions and switching times are individually adjustable.

Using the menu control, you can, for example, set the comfort temperature for all rooms individually or activate automatic shading. You can also lock your blinds for window cleaning or activate your KNX alarm system via the integrated code lock. The Glass Central Operation Unit Smart is the ideal complement to the Glass Push Button II Smart or Glass Push Button II lite.



The Glass Central Operation Unit Smart was awarded with the German Innovation Award 2019 in the category "Excellence in Business to Business – Building & Elements" as "Special Mention" in May 2019.

FUNCTIONS

Large, active colour display for function and status indication

Background colour of the display adjustable (white or black)

Four direct control functions (e.g. Present, light, blind)

Twenty Operating functions via menu/switch timer (e.g. dimmer/shutter/switching/sending values)

Code lock with 4 – 6 digits for device locking or alarm activation

Daily/weekly/astro timer (20 channels with 6 switching times each)

Holiday function with period activation

Automatic calculation of public holidays

Comfortable room thermostat with temperature sensor

Ventilation control (manual or automatic)

Display of indoor/outdoor temperature, setpoint and time/date

TECHNICAL DATA

BE-GBZW.01 White BE-GBZS.01 Black
Six sensor areas
Room temperature controller with temperature sensor
Four direct functions
Twenty operating functions via menu/switch timer
Recommended mounting height 1.50 – 1.60 m (as control unit)
Dimensions (W x H) 92 mm x 92 mm
Three years product warranty

K X



Glass Push Button Plus 4-/8-fold

The Glass Push Button Plus is available in 4-/8-fold versions in white and black. It can be individually configured with functions such as switch/dim lighting, blinds, value and scene control. The sensor areas can be parameterised as a pair of keys (two-areas) or as individual keys. Each sensor area has a two-colour LED (white/red). A circumferential orientation light gives the Glass Push Button Plus a special accent and ensures that it is also easy to find at night. The orientation light is adjustable in 5 brightness levels, day and night independently of each other.

The Glass Push Button Plus has a panic function, which represents an additional switching function. The built-in cleaning function ensures that the function of the sensor area surfaces is switched off when the glass surface is cleaned. It is individually marked with a special laser foil. A labeling template with many symbols and free text is available for this purpose. If your wishes change over time, the glass buttons are parameterised differently and the labelling foil is simply replaced. The glass buttons are optionally available with an integrated room temperature sensor.

TECHNICAL DATA

Glass Push Button Plus 4-fold	White	Black	Glass Push Button Plus 8-fold	White	Black
Four sensor areas			Eight sensor areas		
Circumferential LED orientation light			Circumferential LED orientation light		
Recommended mounting height 1.10 m			Recommended mounting height 1.10 m		
Dimensions (W x H) 92 mm x 92 mm			Dimensions (W x H) 92 mm x 163 mm		
Three years product warranty			Three years product warranty		
Glass Push Button Plus 4-fold	BE-GT04W.01	BE-GT04S.01	Glass Push Button Plus 8-fold	BE-GT08W.01	BE-GT08S.01
Glass Push Button Plus 4-fold with temperature sensor	BE-GTT4W.01	BE-GTT4S.01	Glass Push Button Plus 8-fold with temperature sensor	BE-GTT8W.01	BE-GTT8S.01



Glass Push Button Plus 4-/8-fold



FUNCTIONS

The keys are freely adjustable as a pair of keys or as individual keys

Transmission of values, priority control and switching commands adjustable

Push button operation with short/long push button action and 2 objects

White/red LED per sensor area

LED brightness adjustable in 5 steps via day/night object





Glass LED Indicator

You would like to know whether a door or a window of the house is still open? Or whether your washing machine is still running in the basement?

The MDT Glass LED Indicator shows it to you at a glance without much reading. There are 12 independent LEDs in red, green, blue or white; flashing or permanently lit. States such as OPEN/CLOSE, ON/OFF and fault can be immediately recognised. The brightness of the LEDs is adjustable in 2 steps. The Glass LED Indicator can be individually labelled with a label template and is available in white and black.



FUNCTIONS

Twelve independent switchable RGB LEDs

Three objects per LED Five states per LED adjustable Eight logic blocks with 8 inputs each Two brightness levels Day/night object Switch-off/reduction of brightnessfailure Monitoring of the objects with signalling object

Marking foil for insertion under the glass surface



Glass Room Temperature Controller

The Glass Room Temperature Controller enables you to set the room temperature and ventilation directly in the room. You can choose between the operating modes Comfort, Standby, Night and Frost protection. The large LCD display shows you the indoor/outdoor temperature, the temperature setpoint and/or the time.

With the integrated ventilation function, the ventilation level can either be set, manually step by step or automatically. Two sensor areas are available for switching the lighting, blinds or a scene.



TECHNICAL DATA

SCN-GLED1W.01 | White SCN-GLED1S.01 | Black

Twelve RGB LEDs

Recommended mounting height 1.50 – 1.60 m

Dimensions (W x H) 92 mm x 92 mm

Three years product warranty

FUNCTIONS

Room temperature controller with temperature sensor (-10 to +50 °C)

Comfort/night/standby/antifreeze operation

Large LCD display (automatic brightness adjustment)

Ventilation functions (manual or automatic)

Two direct switching functions (e.g. light, blinds)

Limit values min/max, frost alarm, min/max value memory

Storage of setpoints in the event of bus voltage failure

Indoor/outdoor temperature, setpoint and time display

TECHNICAL DATA

SCN-RT1GW.01 White SCN-RT1GS.01 Black
Large LCD display
Room temperature controller with temperature sensor
Two direct functions
Recommended mounting height 1.50 – 1.60 m
Dimensions (W x H) 92 mm x 92 mm
Three years product warranty

NX



Glass Presence Detector 360°

More comfort, more safety and more energy efficiency. With these features the Glass Presence Detector 360° presents itself and compliments the existing glass programme of MDT. With its 3 sensors, it not only automatically controls the light, but also heating/air conditioning/ventilation and room monitoring. An integrated temperature sensor additionally supplies the room temperature. An extensive application enables many practical functions. The 360° glass presence detector with intelligent constant light control is also available as an extension to the range.

TECHNICAL DATA

FUNCTIONS

Extensive application

Glass front in white, integrated temperature sensor

Adjustable standby and presence sensitivity for day, night and alarm

Short-term presence to reduce the follow-up time

Blocking and override function with release time

Extensive day/night function with 2nd switch object

Orientation light (brightness and time adjustable)

Input for external pushbutton with release time




Glass cover frame for 55 mm switch ranges

A fully equiped room includes sockets, a telephone connection, a network connection and much more. MDT offers white and black glass cover frames matching 55mm switch ranges from GIRA, JUNG, SCHNEIDER ELECTRIC or HAGER. Thereby ensuring that sockets and all other connections become an eye-catcher.

The MDT switch range 55mm in plastic, in the colours pure white matt and pure white glossy, can be excellently combined with the glass cover frames.



SCN-G360D3.02 White	SCN-G360K3.02 White
	Intelligent constant light control
Three sensors	Three sensors
Range 11 m Ø, Presence 5 m Ø	Range 11 m Ø, Presence 5 m Ø
With temperature sensor	With temperature sensor
Three light channels, individually evaluable	Three light channels, individually evaluable
One HVAC and 1 alarm/message channel	One HVAC and 1 alarm/message channel
Recommended mounting height 2.50 – 4.00 m	Recommended mounting height 2.50 – 4.00 m
Dimensions (W x H) 92 mm x 92 mm	Dimensions (W x H) 92 mm x 92 mm
Three years product warranty	Three years product warranty



OVERVIEW

Suitable 55 mm switch ranges

GIRA Standard 55, E2, E22, Event, Esprit

JUNG A500, Aplus, Acreation, AS500

SCHNEIDER ELECTRIC Merten 1M, Merten M-Smart, Merten M-Plan, Merten M-Pure

HAGER Berker S1, Berker B3, Berker B7

MDT Assortment 55 mm



TECHNISCHE DATEN

BE-GTR1W.01 White BE-GTR1S.01 Black
Glass cover frame 1-fold
Dimensions (W x H) 92 mm x 92 mm
BE-GTR2W.01 White BE-GTR2S.01 Black
Glass cover frame 2-fold
Dimensions (W x H) 92 mm x 163 mm
BE-GTR3W.01 White BE-GTR3S.01 Black
Glass cover frame 3-fold
Dimensions (W x H) 92 mm x 234 mm



Variant overview Glass Push Button II Lite 1-fold





BE-GTL10W.01





BE-GTL1TW.01 with temperature sensor



BE-GTL10W.A1



BE-GTL1TS.01

with temperature sensor



BE-GTL1TW.B1 with temperature sensor



BE-GTL1TS.B1 with temperature sensor

Variant overview Glass Push Button II Lite 2-fold



_

-

BE-GTL2TW.01

-

~

 \leq

BE-GTL20W.A1

T

0

-

_

_

~

 \leq

-

0



BE-GTL2OS.01



with temperature sensor



BE-GTL2OS.A1

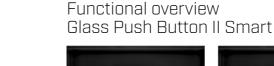


BE-GTL2TW.B1 with temperature sensor



BE-GTL2TW.C1

BE-GTL2TS.C1





Level 1 e. q. light

-<u>0</u>-돠 60% AUS Brunnen C *001 Status displays/

Vohnen

Garage offen ! (14:22.Mo)

tehlamp

text messages





Ţ

Four keys with info display



Level 3 e.g. temperature

Ιv

Relat

_%





Six keys/ 2 x 6 keys



with temperature sensor



BE-GTL2TS.B1 with temperature sensor



with temperature sensor

with temperature sensor

Functional overview **Glass Central Operation Unit Smart**



Four direct functions



Heating/ventilation



Menu control light



Time switch



Code lock



Holiday function



Photo credit:

page 1: ©virtua73 - stock.adobe.com, pages 213: ©peshkova - stock.adobe.com.

pages 4 | 5: @2mmedia - stock.adobe.com, pages 6 - 9: @2mmedia - stock.adobe.com,

page 10: ©virtua73 - stock.adobe.com, page 11: @victor zastol'skiy - stock.adobe.com,

page 12: ©srki66 – stock.adobe.com, page 13: ©Alexandre Zveiger, www.photobank.ch, 6900 Lugano, Switz





MDT technologies GmbH Papiermühle 1 · 51766 Engelskirchen Phone +49 (0) 22 63 88 0 · Fax +49 (0) 22 63 45 88 knx@mdt.de · www.mdt.de

